FEBRUARY 2025

Investor Insights

Brought to you by **Toronto Stock Exchange** and **TSX Venture Exchange**.

Four Takeaways For Investors

The following are some key observations of TSX and TSX Venture Exchange markets:

1. MARKETS FLAT IN FEBRUARY

February was flat across the top 3 market segments, but saw positive gains in Micro Cap (+5%).

2. INNOVATION AND COMM. & MEDIA ON TOP

Innovation was the top performing sector in February for Large Cap (+11%, Clean Technology) and Mid Cap (+3%, Life Sciences), while Comm & Media was top for Small Cap (+3%) and Micro Cap (+9%).

3. VENTURE MATERIALS TOP PERFORMING INDEX

The S&P/TSX Venture Materials Index was the top performing index in February with a gain of +4%.

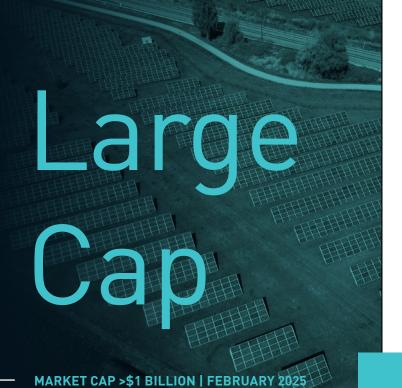
4. DOLLAR VALUE TRADED TRENDS UP

Dollar value traded in February was up compared to last month (+2%), and the same month last year (+29%).



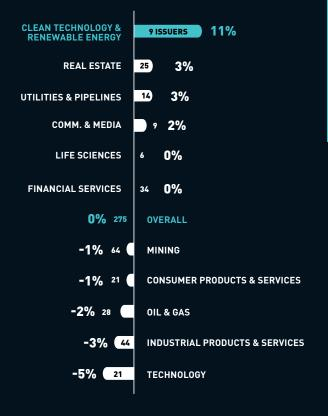
SUBSCRIBE TO OUR MARKET INTELLIGENCE REPORTS

CLICK HERE FOR MORE INFORMATION



Average Share Price Performance by Sector

TOP PERFORMING SECTOR



February 2025 Share Price Performance

TOP COMPANIES	TICKER	SHARE PRICE PERFORMANCE	SHARE PRICE 28/02/2025 (CAD)
Innergex Renewable Energy Inc.	TSX:INE	87%	\$13.60
Converge Technology Solutions Corp.	TSX:CTS	60%	\$5.44
SSR Mining Inc.	TSX:SSRM	24%	\$14.43
Snowline Gold Corp.	TSXV:SGD	20%	\$6.48
Extendicare Inc.	TSX:EXE	20%	\$12.41
Maple Leaf Foods Inc.	TSX:MFI	19%	\$25.46
Finning International Inc.	TSX:FTT	18%	\$42.70
Aura Minerals Inc.	TSX:0RA	18%	\$22.32
Northland Power Inc.	TSX:NPI	17%	\$19.87
Dundee Precious Metals Inc.	TSX:DPM	15%	\$16.96

Clean Technology

TOP COMPANIES	TICKER	SHARE PRICE PERFORMANCE	SHARE PRICE 28/02/2025 (CAD)
Innergex Renewable Energy Inc.	TSX:INE	87%	\$13.60
Northland Power Inc.	TSX:NPI	17%	\$19.87
Boralex Inc.	TSX:BLX	15%	\$29.67
Algonquin Power & Utilities Corp.	TSX:AQN	7%	\$6.91
Brookfield Renewable Corporation	TSX:BEPC	4%	\$40.32
Brookfield Renewable Partners L.P.	TSX:BEP.UN	2%	\$32.51
NFI Group Inc.	TSX:NFI	-3%	\$11.60
Cascades Inc.	TSX:CAS	-13%	\$11.22
SunOpta Inc.	TSX:SOY	-16%	\$9.01

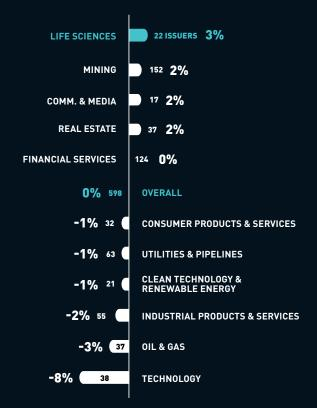
TOP COMPANIES	TICKER	VOLUME TRADED (MILLIONS OF SHARES)
Enbridge Inc.	TSX:ENB	263.7
Suncor Energy Inc.	TSX:SU	179.1
Canadian Natural Resources Limited	TSX:CNQ	172.8
Manulife Financial Corporation	TSX:MFC	162.5
The Toronto-Dominion Bank	TSX:TD	103.4
Cenovus Energy Inc.	TSX:CVE	101.3
TELUS Corporation	TSX:T	83.4
Veren Inc.	TSX:VRN	83.0
BCE Inc.	TSX:BCE	81.0
Great-West Lifeco Inc.	TSX:GW0	77.8



MARKET CAP \$100 MILLION TO \$1 BILLION | FEBRUARY 2025

Average Share Price Performance by Sector

TOP PERFORMING SECTOR



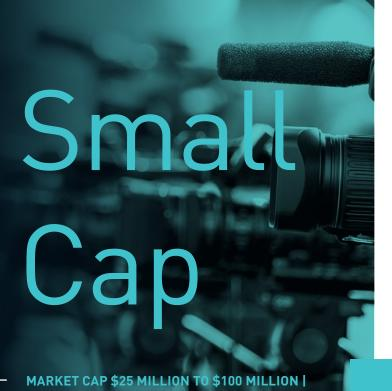
February 2025 Share Price Performance

TOP COMPANIES	TICKER	SHARE PRICE PERFORMANCE	SHARE PRICE 28/02/2025 (CAD)
Power Metals Corp.	TSXV:PWM	192%	\$1.36
Buhler Industries Inc.	TSX:BUI	107%	\$7.15
Critical Elements Lithium Corporation	TSXV:CRE	88%	\$0.65
Almonty Industries Inc.	TSX:AII	62%	\$1.90
Invesque Inc.	TSX:IVQ.U	56%	\$0.13
ShaMaran Petroleum Corp.	TSXV:SNM	50%	\$0.20
Frontier Lithium Inc.	TSXV:FL	40%	\$0.63
Aurora Cannabis Inc.	TSX:ACB	40%	\$7.37
Spectral Medical Inc.	TSX:EDT	38%	\$0.73
Doubleview Gold Corp.	TSXV:DBG	36%	\$0.58

Life Sciences

TOP COMPANIES	TICKER	SHARE PRICE PERFORMANCE	SHARE PRICE 28/02/2025(CAD)
Aurora Cannabis Inc.	TSX:ACB	40%	\$7.37
Spectral Medical Inc.	TSX:EDT	38%	\$0.73
Eupraxia Pharmaceuticals Inc.	TSX:EPRX	28%	\$5.70
Cannara Biotech Inc.	TSXV:LOVE	27%	\$1.38
CareRx Corporation	TSX:CRRX	23%	\$2.77
Theratechnologies Inc.	TSX:TH	13%	\$2.40
Fennec Pharmaceuticals Inc.	TSX:FRX	9%	\$10.14
Profound Medical Corp.	TSX:PRN	7%	\$9.89
Satellos Bioscience Inc.	TSX:MSCL	6%	\$0.88
HLS Therapeutics Inc.	TSX:HLS	4%	\$4.19
- The state of the			


TOP COMPANIES	TICKER	VOLUME TRADED (MILLIONS OF SHARES)
Quantum eMotion Corp.	TSXV:QNC	74.0
Bitfarms Ltd.	TSX:BITF	43.0
Canopy Growth Corporation	TSX:WEED	39.7
Ascot Resources Ltd.	TSX:A0T	37.7
Luca Mining Corp.	TSXV:LUCA	37.5
Tilray Brands, Inc.	TSX:TLRY	35.1
WonderFi Technologies Inc.	TSX:WNDR	33.7
OMAI Gold Mines Corp.	TSXV:0MG	31.8
Global Atomic Corporation	TSX:GL0	29.7
Discovery Silver Corp.	TSX:DSV	24.9



Average Share Price

Average Share Price Performance by Sector

TOP PERFORMING SECTOR



February 2025 Share Price Performance

TOP COMPANIES	TICKER	SHARE PRICE PERFORMANCE	SHARE PRICE 28/02/2025 (CAD)
Leading Edge Materials Corp.	TSXV:LEM	165%	\$0.23
C3 Metals Inc.	TSXV:CCCM	129%	\$0.64
Goldgroup Mining Inc.	TSXV:GGA	110%	\$0.43
Tidewater Renewables Ltd.	TSX:LCFS	109%	\$1.63
Builddirect.com Technologies Inc.	TSXV:BILD	108%	\$1.25
Auxly Cannabis Group Inc.	TSX:XLY	67%	\$0.08
DLP Resources Inc.	TSXV:DLP	67%	\$0.30
Orosur Mining Inc.	TSXV:0MI	58%	\$0.19
Viscount Mining Corp.	TSXV:VML	57%	\$0.40
Innergex Renewable Energy Inc.	TSX:INE.PR.A	56%	\$24.54

Comm. & Media

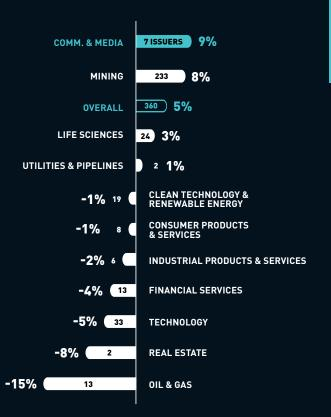
TOP COMPANIES	TICKER	SHARE PRICE PERFORMANCE	SHARE PRICE 28/02/2025 (CAD)
TeraGo Inc.	TSX:TG0	27%	\$1.40
Thunderbird Entertainment Group Inc.	TSXV:TBRD	7%	\$1.92
TVA Group Inc.	TSX:TVA.B	3%	\$0.93
BCE Inc.	TSX:BCE.PR.Z	3%	\$18.52
BCE Inc.	TSX:BCE.PR.L	1%	\$16.70
BCE Inc.	TSX:BCE.PR.T	0%	\$17.33
Thomson Reuters Corporation	TSX:TRI.PR.B	0%	\$15.19
BCE Inc.	TSX:BCE.PR.H	-1%	\$17.33
BCE Inc.	TSX:BCE.PR.S	-1%	\$17.20
BCE Inc.	TSX:BCE.PR.J	-1%	\$17.20

TOP COMPANIES	TICKER	VOLUME TRADED (MILLIONS OF SHARES)
Auxly Cannabis Group Inc.	TSX:XLY	21.8
Premium Resources Ltd.	TSXV:PREM	17.4
Orosur Mining Inc.	TSXV:0MI	15.5
F3 Uranium Corp.	TSXV:FUU	15.1
Tuktu Resources Ltd.	TSXV:TUK	14.5
Voxtur Analytics Corp.	TSXV:VXTR	14.4
Lion One Metals Limited	TSXV:LI0	14.4
Goldshore Resources Inc.	TSXV:GSHR	14.2
White Gold Corp.	TSXV:WG0	14.1
Realbotix Corp.	TSXV:XBOT	14.1



Average Share Price Performance by Sector

TOP PERFORMING SECTOR



February 2025 Share Price Performance

TOP COMPANIES	TICKER	SHARE PRICE PERFORMANCE	SHARE PRICE 28/02/2025 (CAD)
Plata Latina Minerals Corporation	TSXV:PLA	400%	\$0.05
Durango Resources Inc.	TSXV:DG0	260%	\$0.18
Record Resources Inc.	TSXV:REC	180%	\$0.07
Comprehensive Healthcare Systems Inc.	TSXV:CHS	150%	\$0.03
TrustBIX Inc.	TSXV:TBIX	150%	\$0.03
Turmalina Metals Corp.	TSXV:TBX	136%	\$0.13
Leviathan Gold Ltd.	TSXV:LVX	110%	\$0.11
Orestone Mining Corp.	TSXV:0RS	100%	\$0.05
Pelangio Exploration Inc.	TSXV:PX	100%	\$0.07
Canuc Resources Corporation	TSXV:CDA	100%	\$0.11

Comm. & Media

TOP COMPANIES	TICKER	SHARE PRICE PERFORMANCE	SHARE PRICE 28/02/2025 (CAD)
Vertiqal Studios Corp.	TSX:VRTS	33%	\$0.02
Uniserve Communications Corporation	TSXV:USS	20%	\$0.30
QYOU Media Inc.	TSXV:QYOU	14%	\$0.04
Stingray Group Inc.	TSX:RAY.B	12%	\$9.25
BCE Inc.	TSX:BCE.PR.N	1%	\$17.24
Boat Rocker Media Inc.	TSX:BRMI	-4%	\$0.71
Corus Entertainment Inc.	TSX:CJR.B	-15%	\$0.09
Boat Rocker Media Inc.	TSX:BRMI	-4%	\$0.71

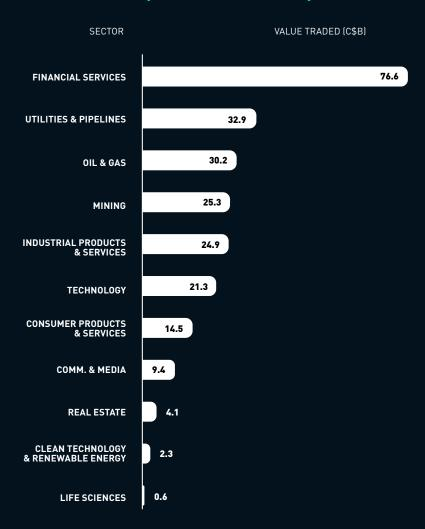
TOP COMPANIES	TICKER	VOLUME TRADED (MILLIONS OF SHARES)
Alset Al Ventures Inc.	TSXV:GPUS	34.1
Blockmate Ventures Inc.	TSXV:MATE	25.5
Sienna Resources Inc.	TSXV:SIE	19.3
Aisix Solutions Inc.	TSXV:AISX	18.9
Datametrex Al Limited	TSXV:DM	17.5
Therma Bright Inc.	TSXV:THRM	16.0
Record Resources Inc.	TSXV:REC	15.3
Juggernaut Exploration Ltd.	TSXV:JUGR	15.3
Durango Resources Inc.	TSXV:DG0	15.0
Wolfden Resources Corporation	TSXV:WLF	13.9

Top TSX and TSXV Indices in February 2025

S&P/TSX Venture Materials Index	4%
S&P/TSX Utilities Index	3%
S&P/TSX Communication Services Index	2%
S&P/TSX Materials Index	2%
S&P/TSX Consumer Staples Index	2%
S&P/TSX Consumer Discretionary Index	0%
S&P/TSX Financials Index	0%
S&P/TSX Composite Index	-1%
S&P/TSX 60 Index	-1%
S&P/TSX Industrials Index	-1%

PERFORMANCE

Value Traded by Sector in February 2025



For more information

RICHARD GOODMAN

Managing Director, Global Capital Development & Business Transformation

E <u>richard.goodman@tmx.com</u>



tsx.com/mig

As at February 28, 2025, unless otherwise noted. Companies were subject to a minimum trading value to qualify for analysis. ©2024 TSX Inc. All rights reserved. The information in this document is provided for informational purposes only. This document, and certain of the information contained in this document, is TSX Inc.'s proprietary information. Do not disclose, copy, distribute, sell or modify this document or any of its contents without TSX Inc.'s prior written consent. Neither TMX Group Limited nor any of its affiliates represents, warrants or quarantees the completeness or accuracy of the information contained in this document and they are not responsible for any errors or omissions in or your use of, or reliance on, the information. The information in this document is provided with the express condition, to which by making use thereof you expressly consent, that no liability shall be incurred by TMX Group Limited and/or any of its affiliates as a result of any errors or omissions herein or any use or reliance upon the information. TMX Group Limited and its affiliates are not responsible for any errors or omissions in, or your use of, information accessed through links to any third party sites, and the views, comments, opinions and advice of any third party, in this document or on any third party site, reflect those of the individual authors only and are not necessarily endorsed by TMX Group Limited and its affiliates. TMX Group Limited and its affiliates have not prepared, reviewed or updated the content of any third party sites, and assume no responsibility for such information. The information provided is not an invitation to purchase securities listed on Toronto Stock Exchange or TSX Venture Exchange. TMX Group Limited and its affiliates do not endorse or recommend any of the referenced securities or issuers, and this document does not, nor should it be construed as, providing any trading, legal, accounting, tax, investment, business, financial or other advice, and you should not rely on it for such purposes. Professional advisors should be consulted. Listing on Toronto Stock Exchange or TSX Venture Exchange does not guarantee the future performance of a security or an issuer. The S&P/TSX 60 Index and the S&P/TSX Composite Index (the "S&P/ TSX Indices") are products of S&P Dow Jones Indices LLC or its affiliates ("SPDJI") and TSX Inc. ("TSX"). Standard & Poor's® and S&P® are registered trademarks of Standard & Poor's Financial Services LLC ("S&P"); Dow Jones® is a registered trademark of Dow Jones Trademark Holdings LLC ("Dow Jones"); and TSX® is a registered trademark of TSX. SPDJI, Dow Jones, S&P, their respective affiliates and TSX do not sponsor, endorse, sell or promote any products based on the S&P/TSX Indices and none of such parties make any representation regarding the advisability of investing in such product(s) nor do they have any liability for any errors, omissions or interruptions of the S&P/TSX Indices or any data related thereto. TMX, the TMX design, Toronto Stock Exchange, TSX, TSXV, TSX Venture Exchange, The Future is Yours to See, and Voir le futur. Réaliser l'avenir. are the trademarks of TSX Inc. All other trademarks used herein are the property of their respective owners.