# HE THE



**DECEMBER 2023** 

# The MiG Report - December 2023: By The Numbers

New Listings\* (YTD December 2023)

# 221 new listings on TSX (135) and TSXV (86)

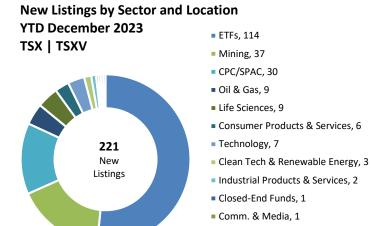
76 Companies + 114 ETFs + 30 CPCs + 1 Closed-End Fund

# **Equity Capital Raised** (YTD December 2023)

\$21.5 billion on TSX and TSXV

\$42.3 million - Average financing size on TSX

\$3.2 million - Average financing size on TSXV





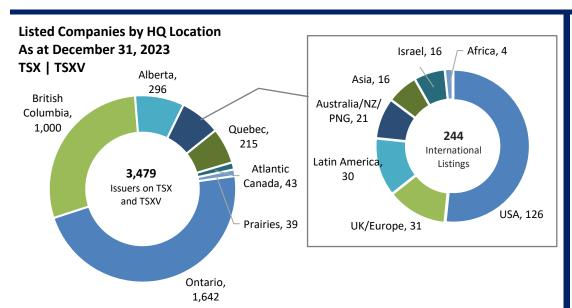
### 18 New International Listings:

### TSX

Curaleaf Holdings, Inc., Life Sciences, New York, NY Hamilton Throne Ltd., Life Sciences, Beverly, MA (TSXV Grad) Quipt Home Medical Corp., Life Sciences, Wilder, KY (TSXV Grad) PetroTal Corp., Oil & Gas, Houston, TX (TSXV Grad) Vox Royalty Corp., Mining, Cayman Islands (TSXV Grad)

### **TSXV**

Impact Development Group Inc., Real Estate, Panama Xcyte Digital Corp., Technology, Pompano Beach, FL Sucro Limited, Consumer Products, Coral Gables, FL Medicus Pharma Ltd., Life Sciences, Philadelphia, PA The Fresh Factory B.C. Ltd, Industrial Products, Carol Stream, IL Midwest Energy Emissions Corp., Clean Technology, Corsicana, TX (continued on page 4)



Financial Services, 1

Real Estate, 1



**Equity Capital Raised by Sector** 

- Mining, \$7.6B
- Utilities & Pipelines, \$6.2B
- Clean Tech & Renewable Energy, \$1.4B
- Industrial Products & Services, \$1.3B
- Oil & Gas, \$1.3B
- Financial Services, \$892M
- Closed-End Funds, \$624M
- Life Sciences, \$592M
- Real Estate, \$576M
- Technology, \$504M
- ETFs, \$391M
- Consumer Products & Services, \$90M
- CPC/SPAC, \$15M
- Comm. & Media, \$7.2M

<sup>\*</sup>Includes IPOs, CPC/SPAC IPOs, QTs, QAs, RTOs, Graduates and Other.

# What's Going on Generally (YTD/as at December 31, 2023)

	TSX Venture Exchange	TSXV Last Year	% Change	Toronto Stock Exchange	TSX Last Year	% Change	TSXV and TSX	TSXV and TSX Last Year	% Change
Number of Issuers	1,670	1,713	-3%	1,809	1,789	1%	3,479	3,502	-1%
Market Capitalization (C\$ Billions)	70.8	70.4	1%	4,157.7	3,791.7	10%	4,228.6	3,862.1	9%
Going Public Activity/New Listings	86	161	-47%	135	113	19%	221	274	-19%
IPOs (ex CPCs/ETFs/CEFs/SPACs)	2	14	-86%	1	3	-67%	3	17	-82%
CPC/SPAC IPOs	30	71	-58%	-	2	-100%	30	73	-59%
ETF & Closed-End Fund IPOs				115	83	39%	115	83	39%
Qualifying Transactions (QTs)	20	41	-51%				20	41	-51%
Qualifying Acquisitions (QAs)				-	-	0%	-	-	0%
Reverse-Takeovers (RTOs)	7	12	-42%				7	12	-42%
TSXV Grads				12	16	-25%	12	16	-25%
Other	27	23	17%	7	9	-22%	34	32	6%
Equity Capital Raised (C\$ Millions)	4,343.6	5,923.8	-27%	17,184.4	21,424.8	-20%	21,528.0	27,348.5	-21%
Initial Public Offerings	30.9	181.6	-83%	546.2	2,022.7	-73%	577.1	2,204.3	-74%
Public Offerings/Supplementary	1,181.7	1,412.3	-16%	13,363.8	16,189.1	-17%	14,545.4	17,601.4	-17%
Private Placements	3,131.0	4,329.9	-28%	3,274.5	3,213.0	2%	6,405.5	7,542.9	-15%
Number of Financings	1,357	1,355	0%	406	431	-6%	1,763	1,786	-1%
Volume Traded (Billions of Shares)	28.7	34.0	-15%	82.8	101.0	-18%	111.6	135.0	-17%
Value Traded (C\$ Billions)	13.3	17.4	-24%	2,496.9	2,812.1	-11%	2,510.2	2,829.5	-11%
# of Trades (Millions)	7.9	11.0	-29%	219.9	277.2	-21%	227.8	288.2	-21%
S&P/TSX/TSXV Composite Indices	552.9	570.3	-3%	20,958.4	19,384.9	8%			

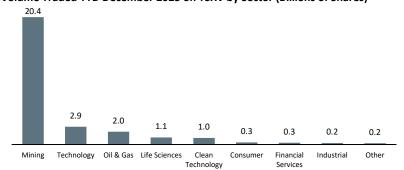
# Major Global Index Performance -- YTD December 31, 2023 (Source: S&P Capital IQ)



What's Listed on TSX and TSX Venture Exchange (As at December 31, 2023)

	TSX Venture Exchange				Toronto Stock Exchange				TSXV and TSX			
Sector	Listed I	ssuers	Total Marke	et Cap	Listed	Issuers	Total Marke	et Cap	Listed I	ssuers	Total Mark	et Cap
			(\$ million	ns)			(\$ millior	ıs)			(\$ millio	ns)
Clean Technology & Renewable Energy	58	3%	1,678	2%	35	2%	45,421	1%	93	3%	47,099	1%
Closed-End Funds					70	4%	39,926	1%	70	2%	39,926	1%
Comm. & Media	8	0.5%	180	0.3%	19	1%	219,067	5%	27	1%	219,248	5%
Consumer Products & Services	44	3%	808	1%	64	4%	305,365	7%	108	3%	306,173	7%
CPC/SPAC	201	12%	169	0.2%	3	0.2%	264	0.01%	204	6%	434	0.01%
ETFs					989	55%	398,481	10%	989	28%	398,481	9%
Financial Services	45	3%	7,819	11%	71	4%	1,050,639	25%	116	3%	1,058,458	25%
Industrial Products & Services	32	2%	733	1%	111	6%	546,616	13%	143	4%	547,349	13%
Life Sciences	84	5%	1,746	2%	53	3%	24,627	1%	137	4%	26,373	1%
Mining	926	55%	39,702	56%	193	11%	477,434	11%	1,119	32%	517,135	12%
Oil & Gas	75	4%	4,129	6%	59	3%	355,970	9%	134	4%	360,099	9%
Real Estate	26	2%	710	1%	60	3%	92,833	2%	86	2%	93,544	2%
Technology	170	10%	13,144	19%	67	4%	312,967	8%	237	7%	326,111	8%
Utilities & Pipelines	1	0.1%	21	0.03%	15	1%	288,125	7%	16	0.5%	288,146	7%
TOTAL	1,670	100%	70,839	100%	1,809	100%	4,157,736	100%	3,479	100%	4,228,575	100%
Region												
British Columbia	861	52%	26,175	37%	139	8%	247,493	6%	1,000	29%	273,668	6%
Alberta	158	9%	4,495	6%	138	8%	718,633	17%	296	9%	723,128	17%
Prairies	21	1%	353	0%	18	1%	132,799	3%	39	1%	133,151	3%
Ontario	358	21%	16,728	24%	1,284	71%	2,217,663	53%	1,642	47%	2,234,390	53%
Quebec	92	6%	3,534	5%	123	7%	546,453	13%	215	6%	549,987	13%
Atlantic Canada	26	2%	545	1%	17	1%	56,336	1%	43	1%	56,881	1%
International	154	9%	19,010	27%	90	5%	238,360	6%	244	7%	257,369	6%
International Breakdown:												
USA	82	53%	2,952	16%	44	49%	178,561	75%	126	52%	181,512	71%
Africa	2	1%	1,195	6%	2	2%	238	0.1%	4	2%	1,432	1%
Asia	9	6%	44	0.2%	7	8%	3,301	1%	16	7%	3,344	1%
Australia/NZ/PNG	14	9%	439	2%	7	8%	14,212	6%	21	9%	14,651	6%
Israel	13	8%	135	1%	3	3%	69	0.03%	16	7%	204	0.1%
Latin America	15	10%	5,964	31%	15	17%	36,544	15%	30	12%	42,508	17%
UK/Europe	19	12%	8,281	44%	12	13%	5,436	2%	31	13%	13,717	5%
TOTAL	1,670	100%	70,839	100%	1,809	100%	4,157,736	100%	3,479	100%	4,228,575	100%

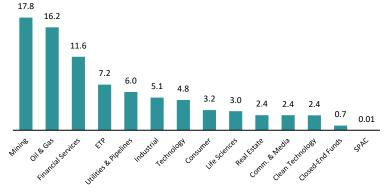
# Volume Traded YTD December 2023 on TSXV by Sector (Billions of Shares)



<sup>\*</sup>Other includes Comm. & Media, CPCs, Real Estate and Utilities & Pipelines.

Click here for our Daily Trading Reports.

# Volume Traded YTD December 2023 on TSX by Sector (Billions of Shares)



What's New on TSX and TSX Venture Exchange (YTD December 2023)

TSX Venture Exchange

TSXV and TSX			nber 20				nber 20	22
Sector	Canada	US	Int'i	Total	Canada	US	Int'l	Total
Clean Tech & Renewable Energy	-	2	1	3	6	1	1	8
Closed-End Funds	1	-	-	1	2	-	-	2
Comm. & Media	1	-	-	1	-	-	-	-
Consumer Products & Services	4	2	-	6	6	-	-	6
CPC/SPAC	29	1	-	30	69	4	-	73
ETFs	114	-	-	114	82	-	-	82
Financial Services	1	-	-	1	4	-	1	5
Industrial Products & Services	1	1	-	2	2	2	-	4
Life Sciences	4	4	1	9	8	4	2	14
Mining	35	-	2	37	46	2	4	52
Oil & Gas	8	1	-	9	4	-	-	4
Real Estate	-	-	1	1	4	1	-	5
Technology	5	2	-	7	13	4	2	19
Utilities & Pipelines	-	-	-	-	-	-	-	-
Total	203	13	5	221	246	18	10	274

**Going Public Activity** 

# TSXV

IPOs

(continued from page 1)

Waroona Energy Inc., Clean Technology, Australia

Full Circle Lithium Corp., Clean Technology, Nahunta, GA

CyberCatch Holdings, Inc., Technology, San Diego, CA

EvokAl Creative Labs Inc., Life Sciences, Finland

SP Strategic Acquisition Corp., CPC, Chicago, IL

Bulgold Inc., Mining, Bulgaria

Yerbae Brands Corp., Consumer Products, Scottsdale, AZ

QTs

RTOs

Other

| YTD    | Decer  | nber 20   | 23                    | YTD     | <b>Decen</b>   | nber 20   | 22  
   
   | YTD D   | ecemb  | oer 2023   | YTD                                   | Decei  | mber 2   
   
   | 2023   | YTD D  | <b>Decer</b>   | mber:  | 2023  
   | YTD         | Dece   | mber 2      | 023         |
|--------|--|-----------|-----------------------|---------|--|---
--
---
---|--|--|---------------------------------------|--
--
--|--|--|--
--|---|-------------|--|-------------|-------------|
| Canada | US   | Int'i     | Total                 | Canada  | US   | Int'i   | Total   
   
   | Canada  | US II  | nt'l Total   | Canada                                | US   | Int'l  
   
   | Total  | Canada   | US   | Int'l  | Total   
   | Canada      | US   | Int'l       | Total       |
| -      | 2  | 1         | 3                     | 4       | 1  | 1   | 6   
   
   |   |  | -  |                                       | 1  |  
   
   | 1  |  |  | 1  | 1   
   |             | 1  |             | 1           |
|        |  |           |                       |         |  |   |   
   
   |   |  |  |                                       |  |  
   
   |  |  |  |  |   
   |             |  |             |             |
| -      | -  | -         | -                     | -       | -  | -   | -   
   
   |   |  | -  |                                       |  |  
   
   | -  |  |  |  | -   
   |             |  |             | -           |
| 4      | 2  | -         | 6                     | 6       | -  | -   | 6   
   
   |   | 1  | 1  | 3                                     |  |  
   
   | 3  |  | 1  |  | 1   
   | 1           |  |             | 1           |
| 29     | 1  | -         | 30                    | 69      | 2  | -   | 71  
   
   | 29  | 1  | 30   |                                       |  |  
   
   | -  |  |  |  | -   
   |             |  |             | -           |
|        |  |           |                       |         |  |   |   
   
   |   |  |  |                                       |  |  
   
   |  |  |  |  |   
   |             |  |             |             |
| 1      | -  | -         | 1                     | 1       | -  | -   | 1   
   
   |   |  | -  |                                       |  |  
   
   | -  |  |  |  | -   
   | 1           |  |             | 1           |
| 1      | 1  | -         | 2                     | -       | 1  | -   | 1   
   
   |   |  | -  | 1                                     |  |  
   
   | 1  |  |  |  | -   
   |             | 1  |             | 1           |
| 3      | 1  | 1         |                       | 5       | 4  | 1   | 10  
   
   |   |  | -  | 1                                     |  |  
   
   | 1  | 2  |  | 1  | 3   
   |             | 1  |             | 1           |
| 25     | -  | 1         | 26                    | 42      | 2  | 3   | 47  
   
   |   |  | -  | 8                                     |  | 1  
   
   | 9  | 2  |  |  | 2   
   | 15          |  |             | 15          |
| 5      | -  | -         | 5                     | 3       | -  | -   | 3   
   
   | 1   |  | 1  | 1                                     |  |  
   
   | 1  |  |  |  | -   
   | 3           |  |             | 3           |
| -      | -  | 1         | 1                     | -       | 1  | -   | 1   
   
   |   |  | -  |                                       |  | 1  
   
   | 1  |  |  |  | -   
   |             |  |             | -           |
| 5      | 2  | -         | 7                     | 10      | 3  | 2   | 15  
   
   |   |  | -  | 1                                     | 2  |  
   
   | 3  |  |  |  | -   
   | 4           |  |             | 4           |
| -      | -  | -         | -                     | -       | -  | -   | -   
   
   |   |  | -  |                                       |  |  
   
   | -  |  |  |  | -   
   |             |  |             | -           |
| 73     | 9  | 4         |                       |         |  | 7   | 161   
   
   | 30  |  | - 32   |                                       | 3  | 2  
   
   | 20   | 4  |  | 2  | 7   
   | 24          | 3  | -           | 27          |
| 1      |  |           |                       |         |  |   |   
   
   |   |  |  |                                       |  |  
   
   |  | ı  |  |  | | | |
   | 1           |  |             |             |
|        |  |           |                       |         |  |   |   
   
   |   |  |  |                                       |  |  
   
   |  |  |  |  | | | |
   |             |  |             |             |
| Canada | US   | Int'l     | Total                 | Canada  | US   | Int'i   |   
   
   | Canada  | US li  | nt'l Total   | Canada                                | US   | Int'l  
   
   | Total  | Canada   | US   | Int'l  | Total   
   | Canada      | US   | Int'l       | Total       |
| -      | -  | -         | -                     | 2       | -  | -   |   
   
   |   |  | -  |                                       |  |  
   
   | -  |  |  |  | -   
   |             |  |             | -           |
| 1      | -  | -         | 1                     | 2       | -  | -   | 2   
   
   | 1   |  | 1  |                                       |  |  
   
   | -  |  |  |  | -   
   |             |  |             | -           |
| 1      | -  | -         | 1                     | -       | -  | -   | -   
   
   |   |  | -  |                                       |  |  
   
   | -  |  |  |  | -   
   | 1           |  |             | 1           |
| -      | -  | -         | -                     | -       | -  | -   | -   
   
   |   |  | -  |                                       |  |  
   
   | -  |  |  |  | -   
   |             |  |             | -           |
| -      | -  | -         | -                     | -       | 2  | -   |   
   
   |   |  | -  |                                       |  |  
   
   | -  |  |  |  | -   
   |             |  |             | -           |
| 114    | -  | -         | 114                   | 82      | -  | -   | 82  
   
   | 114   |  | 114  |                                       |  |  
   
   | -  |  |  |  | -   
   |             |  |             | -           |
| -      | -  | -         | -                     | 3       | -  | 1   | 4   
   
   |   |  | -  |                                       |  |  
   
   | -  |  |  |  | -   
   |             |  |             | -           |
| -      | -  | -         | -                     | 2       | 1  | -   | 3   
   
   |   |  | -  |                                       |  |  
   
   | -  |  |  |  | -   
   |             |  |             | -           |
| 1      | 3  | -         | 4                     | 3       | -  | 1   | 4   
   
   |   |  | -  |                                       | 2  |  
   
   | 2  |  |  |  | -   
   | 1           | 1  |             | 2           |
| _      | -  | 1         | 11                    | 4       | -  | 1   | 5   
   
   | 1   |  | 1  | 7                                     |  | 1  
   
   | 8  |  |  |  | -   
   | 2           |  |             | 2           |
| 3      | 1  | -         | 4                     | 1       | -  | -   | 1   
   
   |   |  | -  | 1                                     | 1  |  
   
   | 2  |  |  |  | -   
   | 2           |  |             | 2           |
| -      | -  | -         | -                     | 4       | -  | -   | 4   
   
   |   |  | -  |                                       |  |  
   
   | -  |  |  |  | -   
   |             |  |             | -           |
| -      | -  | -         | -                     | 3       | 1  | -   | 4   
   
   |   |  | -  |                                       |  |  
   
   | -  |  |  |  | -   
   |             |  |             | -           |
|        |  |           |                       |         |  |   |   
   
   |   |  |  |                                       |  |  
   
   |  |  |  |  |   
   |             |  |             |             |
| 130    | <u>-</u>   | -<br>1    | 135                   | 106     | 4  | 3   | 113   
   
   | 116   |  | - 116  |                                       | 3  |  
   
   | 12   |  |  |  | -   
   | 6           |  |             | -           |
|        | Canada - 4 29 1 1 3 25 5 - 5 - 73  YTD Canada - 1 1 114 1 10 | Canada US | Canada US Int'I - 2 1 | - 2 1 3 | Canada         US         Int'I         Total         Canada           -         2         1         3         4           - | Canada         US         Int'I         Total         Canada         US           -         2         1         3         4         1           - | Canada         US         Int'I         Total         Canada         US         Int'I           -         2         1         3         4         1         1           - <td>Canada         US         Int'l         Total         Canada         US         Int'l         Total           -         2         1         3         4         1         1         6           -</td> <td>Canada         US         Int'l         Total         Canada         US         Int'l         Total         Canada           -         2         1         3         4         1         1         6           -         -         -         -         -         -         -         -           4         2         -         6         6         -         -         6         29           1         -         -         1         1         -         -         1         29           1         -         -         1         1         -         -         1         29           1         1         -         2         -         1         1         -         -         6         29         2         -         71         29           1         1         -         2         -         1         1         -         1</td> <td>  Canada   US   Int'    Total   Cana</td> <td>Canada US Int'l Total - 2 1 3 4 1 1 6</td> <td>Canada         US         Int'l         Total         Canada           -</td> <td>Canada         US         Int'l         Total         Canada         US         <th< td=""><td>  Canada   US   Int'l   Total   Cana</td><td>  Canada   US   Int'l   Total   Canada   US   Ca</td><td>  Canada   US   Int'l   Total   Cana</td><td>  Canada   US   Int'l   Total   Cana</td><td>  Canada   US   Int'   Total   Canada   US  </td><td>  Canada   US</td><td>  Canada   US   Int'    Total   Cana</td><td>  Canada   US</td><td>  Canada   US</td></th<></td> | Canada         US         Int'l         Total         Canada         US         Int'l         Total           -         2         1         3         4         1         1         6           - | Canada         US         Int'l         Total         Canada         US         Int'l         Total         Canada           -         2         1         3         4         1         1         6           -         -         -         -         -         -         -         -           4         2         -         6         6         -         -         6         29           1         -         -         1         1         -         -         1         29           1         -         -         1         1         -         -         1         29           1         1         -         2         -         1         1         -         -         6         29         2         -         71         29           1         1         -         2         -         1         1         -         1 | Canada   US   Int'    Total   Cana | Canada US Int'l Total - 2 1 3 4 1 1 6 | Canada         US         Int'l         Total         Canada           - | Canada         US         Int'l         Total         Canada         US <th< td=""><td>  Canada   US   Int'l   Total   Cana</td><td>  Canada   US   Int'l   Total   Canada   US   Ca</td><td>  Canada   US   Int'l   Total   Cana</td><td>  Canada   US   Int'l   Total   Cana</td><td>  Canada   US   Int'   Total   Canada   US  </td><td>  Canada   US</td><td>  Canada   US   Int'    Total   Cana</td><td>  Canada   US</td><td>  Canada   US</td></th<> | Canada   US   Int'l   Total   Cana | Canada   US   Int'l   Total   Canada   US   Ca | Canada   US   Int'l   Total   Cana | Canada   US   Int'l   Total   Cana | Canada   US   Int'   Total   Canada   US | Canada   US | Canada   US   Int'    Total   Cana | Canada   US | Canada   US |

	TSX Ve	enture Excha	nge (C\$ Mill	ions)
Sector	IPO	PO	PP	Total
Clean Technology & Renewable Energy	-	10.8	87.2	97.9
Closed-End Funds				
Comm. & Media	-	3.2	2.3	5.5
Consumer Products & Services	15.0	4.2	34.9	54.1
CPC/SPAC	12.8	-	2.0	14.8
ETFs				
Financial Services	-	12.7	13.2	25.9
Industrial Products & Services	-	8.6	9.9	18.5
Life Sciences	-	96.9	98.4	195.3
Mining	-	652.8	2,623.3	3,276.1
Oil & Gas	3.1	334.0	120.3	457.3
Real Estate	-	-	7.9	7.9
Technology	-	58.6	131.6	190.2
Utilities & Pipelines	-	=	-	-
TOTAL	30.9	1,181.7	3,131.0	4,343.6

Toront	Toronto Stock Exchange (C\$ Millions)								
IPO	PO*	PP	Total						
-	822.1	458.2	1,280.4						
32.5	591.0	-	623.5						
-	-	1.70	1.7						
-	-	35.8	35.8						
-	-	-	-						
363.7	27.3	-	390.9						
-	866.2	-	866.2						
-	1,248.5	78.0	1,326.5						
-	296.0	100.4	396.4						
150.0	1,748.2	2,470.9	4,369.1						
-	787.0	43.6	830.6						
-	568.2	-	568.2						
-	227.7	85.8	313.5						
-	6,181.5	-	6,181.5						
546.2	13,363.8	3,274.5	17,184.4						

P Total	(C\$ Millions) PP 545.4	PO 832.9	T IPO
545.4 <b>1,378.3</b> - <b>623.5</b> 4.0 <b>7.2</b> 70.7 <b>89.9</b> 2.0 <b>14.8</b>			IPO
- <b>623.5</b> 4.0 <b>7.2</b> 70.7 <b>89.9</b> 2.0 <b>14.8</b>	545.4 -	832.9	
4.0 <b>7.2</b> 70.7 <b>89.9</b> 2.0 <b>14.8</b>	-		-
70.7 <b>89.9</b> 2.0 <b>14.8</b>		591.0	32.5
2.0 14.8	4.0	3.2	-
_	70.7	4.2	15.0
300.0	2.0	-	12.8
390.9	-	27.3	363.7
13.2 <b>892.1</b>	13.2	878.9	-
87.9 <b>1,345.0</b>	87.9	1,257.1	-
198.9 <b>591.7</b>	198.9	392.9	-
094.2 <b>7,645.2</b>	5,094.2	2,400.9	150.0
<b>163.9 1,287.9</b>	163.9	1,121.0	3.1
7.9 <b>576.1</b>	7.9	568.2	-
217.4 <b>503.8</b>	217.4	286.3	-
- 6,181.5	-	6,181.5	-
405.5 21,528.0			

### Top 10 Financings in December 2023

### TSXV Top 10 Financings

- 1. Coelacanth Energy Inc., Oil & Gas \$82M Private Placement/Public Offering
- 2. IsoEnergy Ltd., Mining \$37M Private Placement
- 3. Lycos Energy Inc., Oil & Gas \$35M Public Offering
- 4. West Red Lake Gold Mines Ltd., Mining \$15M Private Placement
- 5. Metalla Royalty & Streaming Ltd., Mining \$15M Private Placement
- 6. Li-FT Power Ltd., Mining \$12M Public Offering
- 7. Canalaska Uranium Ltd., Mining \$12M Private Placement
- 8. Diamond Estates Wines & Spirits Inc., Consumer Products \$8.3M Private Placement
- 9. Impact Development Group Inc., Real Estate \$7.9M Private Placement
- 10. Dryden Gold Corp., Mining \$6.5M Private Placement

### Top 10 Financings in 2023

### **TSXV Top 10 Financings**

- 1. Saturn Oil & Gas Inc., Oil & Gas \$125M Public Offering, February
- 2. Patriot Battery Metals Inc., Mining \$109M Private Placement, August
- 3. enCore Energy Corp., Mining \$104M Private Placement, February
- 4. Foran Mining Corporation, Mining \$100M Private Placement, April
- 5. NGEx Minerals Ltd., Mining \$86M Private Placement, August
- 6. Coelacanth Energy Inc., Oil & Gas \$82M PP/PO, December
- 7. Reunion Gold Corporation, Mining \$70M Public Offering, October
- 8. New Found Gold Corp., Mining \$56M Public Offering, November
- 9. Satellos Bioscience Inc., Life Sciences \$55M Public Offering, August
- 10. Osisko Development Corp., Mining \$52M Public Offering, May

### TSX Top 10 Financings

- 1. Pembina Pipeline Corporation, Utilities & Pipelines \$1.3B Public Offering
- 2. Ivanhoe Mines Ltd., Mining \$575M Private Placement
- 3. Boardwalk Real Estate Investment Trust, Real Estate \$251M Public Offering
- 4. Foran Mining Corporation, Mining \$200M Private Placement
- 5. Argonaut Gold Inc., Mining \$85M Public Offering
- 6. Life & Banc Split Corp., Closed-End Funds \$66M Public Offering
- 7. E Split Corp., Closed-End Funds \$39M Public Offering
- 8. 2028 Investment Grade Bond Trust, Closed-End Funds \$33M Initial Public Offering
- 9. Ivanhoe Electric Inc., Mining \$28M Private Placement
- 10. McEwen Mining Inc., Mining \$22M Private Placement

### TSX Top 10 Financings

- 1. Enbridge Inc., Utilities & Pipelines \$4.6B Public Offering, March
- 2. Pembina Pipeline Corporation, Utilities & Pipelines \$1.3B Public Offering, December
- 3. Intact Financial Corporation, Financial Services \$575M Public Offering, September
- 4. Ivanhoe Mines Ltd., Mining \$575M Private Placement, December
- 5. Brookfield Renewable Partners L.P., Clean Technology \$529M PP/PO, June
- 6. Crescent Point Energy Corp., Oil & Gas \$500M Public Offering, November
- 7. Lithium Americas Corp., Mining \$428M Private Placement, March
- 8. Gibson Energy Inc., Industrial Products & Services \$403M Public Offering, June
- 9. ATS Corporation, Industrial Products & Services \$385M Public Offering, May
- 10. Brookfield Renewable Corporation, Clean Technology \$333M Public Offering, June

<sup>\*</sup>Includes supplementary & secondary offerings

# What's Happening by Sector (YTD December 2023)

	TSXV	TSX	TSXV and TSX
Clean Technology & Renewable E	nergy		
Number of Issuers	58	35	93
Market Capitalization (C\$)	1,677,846,028	45,420,794,808	47,098,640,835
New Listings	3	-	3
Equity Capital Raised (C\$)	97,925,448	1,280,356,011	1,378,281,459
Number of Financings	34	14	48
Volume Traded	1,047,244,277	2,357,298,460	3,404,542,737
Value Traded (C\$)	266,910,069	28,148,469,539	28,415,379,608
# of Trades	215,968	6,935,233	7,151,201
Life Sciences			
Number of Issuers	84	53	137
Market Capitalization (C\$)	1,745,629,019	24,627,497,923	26,373,126,942
New Listings	5	4	9
Equity Capital Raised (C\$)	195,327,588	396,395,700	591,723,288
Number of Financings	54	21	<i>7</i> 5
Volume Traded	1,129,272,994	3,010,557,100	4,139,830,094
Value Traded (C\$)	282,715,308	5,920,550,689	6,203,265,997
# of Trades	223,240	3,324,416	3,547,656
Technology			
Number of Issuers	170	67	237
Market Capitalization (C\$)	13,143,761,136	312,967,066,675	326,110,827,811
New Listings	7	-	7
Equity Capital Raised (C\$)	190,237,531	313,535,604	503,773,135
Number of Financings	92	12	104
Volume Traded	2,853,183,709	4,764,331,247	7,617,514,956
Value Traded (C\$)	2,418,343,615	144,066,035,217	146,484,378,832
# of Trades	1,019,956	14,611,460	15,631,416

	TSXV	TSX
Capital Pool Companies (CPCs)		
Number of Issuers	201	
Market Capitalization (C\$)	169,487,700	
New Listings	30	
Special Purpose Acquisition Comp	anies (SPACs)	
Number of Issuers		3
Market Capitalization (C\$)		264,044,099
New Listings		-
Exchange-Traded Products (ETFs)		
Number of Issuers		989
Market Capitalization (C\$)		398,480,881,441
New Listings		114
Closed-End Funds (CEFs)		
Number of Issuers		70
Market Capitalization (C\$)		39,926,170,558
New Listings		1

	TSXV	TSX	TSXV and TSX
Mining			
Number of Issuers	926	193	1,119
Market Capitalization (C\$)	39,701,856,558	477,433,563,750	517,135,420,308
New Listings	26	11	37
Equity Capital Raised (C\$)	3,276,100,780	4,369,089,871	7,645,190,651
Number of Financings	1,048	165	1,213
Volume Traded	20,407,293,258	17,763,379,496	38,170,672,754
Value Traded (C\$)	8,780,689,106	239,104,743,878	247,885,432,984
# of Trades	5,583,950	44,099,401	49,683,351
Oil and Gas			
Number of Issuers	75	59	134
Market Capitalization (C\$)	4,129,257,908	355,969,846,708	360,099,104,616
New Listings	5	4	9
Equity Capital Raised (C\$)	457,319,740	830,625,113	1,287,944,853
Number of Financings	43	8	51
Volume Traded	2,043,345,619	16,228,061,581	18,271,407,200
Value Traded (C\$)	903,244,619	427,483,395,984	428,386,640,603
# of Trades	471,680	39,553,599	40,025,279
Energy Services*			
Number of Issuers	10	32	42
Market Capitalization (C\$)	286,684,358	28,533,521,522	28,820,205,881
New Listings	-	-	-
Equity Capital Raised (C\$)	3,217,655	405,084,865	408,302,520
Number of Financings	2	2	4
Volume Traded	106,715,380	1,739,066,081	1,845,781,461
Value Traded (C\$)	34,783,577	19,023,791,607	19,058,575,184
# of Trades	13,677	5,003,472	5,017,149
Utilities & Pipelines			
Number of Issuers	1	15	16
Market Capitalization (C\$)	21,083,250	288,125,318,800	288,146,402,049
New Listings	-	-	-
Equity Capital Raised (C\$)	-	6,181,468,400	6,181,468,400
Number of Financings	-	3	3
Volume Traded	990,448	6,042,908,186	6,043,898,634
Value Traded (C\$)	263,386	275,128,964,800	275,129,228,186
# of Trades	263	14,284,401	14,284,664

<sup>\*</sup>Energy Services is a subsector, composed of issuers from other sectors.

<sup>© 2024</sup> TSX Inc. All Rights Reserved. Do not copy, distribute, sell or modify this document without TSX Inc.'s prior written consent.

# What's Happening by Sector (YTD December 2023)

### **Diversified Industries Sectors**

	TSXV	TSX	TSXV and TSX
Consumer Products & Services			
Number of Issuers	44	64	108
Market Capitalization (C\$)	807,538,949	305,365,312,714	306,172,851,663
New Listings	6	-	6
Equity Capital Raised (C\$)	54,060,351	35,832,500	89,892,851
Number of Financings	21	2	23
Volume Traded	343,043,968	3,193,160,460	3,536,204,428
Value Traded (C\$)	151,760,965	134,167,717,919	134,319,478,884
# of Trades	135,417	13,101,850	13,237,267
Communications & Media			
Number of Issuers	8	19	27
Market Capitalization (C\$)	180,496,338	219,067,309,503	219,247,805,840
New Listings	-	1	1
Equity Capital Raised (C\$)	5,533,840	1,700,000	7,233,840
Number of Financings	4	1	5
Volume Traded	80,930,532	2,379,204,009	2,460,134,541
Value Traded (C\$)	39,785,887	95,718,883,438	95,758,669,324
# of Trades	24,951	7,593,723	7,618,674
Financial Services			
Number of Issuers	45	71	116
Market Capitalization (C\$)	7,818,757,491	1,050,639,141,360	1,058,457,898,851
New Listings	1	-	1
Equity Capital Raised (C\$)	25,929,350	866,212,403	892,141,753
Number of Financings	11	4	15
Volume Traded	274,553,494	11,590,526,043	11,865,079,537
Value Traded (C\$)	232,467,128	709,953,966,496	710,186,433,624
# of Trades	74,195	30,885,469	30,959,664

	TSXV	TSX	TSXV and TSX
Industrial Products & Services			
Number of Issuers	32	111	143
Market Capitalization (C\$)	733,234,333	546,615,643,208	547,348,877,541
New Listings	2	-	2
Equity Capital Raised (C\$)	18,514,120	1,326,528,883	1,345,043,003
Number of Financings	9	9	18
Volume Traded	241,301,748	5,141,849,481	5,383,151,229
Value Traded (C\$)	112,031,476	229,342,410,978	229,454,442,454
# of Trades	67,152	22,459,888	22,527,040
Real Estate			
Number of Issuers	26	60	86
Market Capitalization (C\$)	710,312,970	92,833,452,009	93,543,764,978
New Listings	1	-	1
Equity Capital Raised (C\$)	7,898,206	568,153,015	576,051,221
Number of Financings	1	6	7
Volume Traded	73,885,803	2,385,472,393	2,459,358,196
Value Traded (C\$)	54,769,495	40,483,342,482	40,538,111,977
# of Trades	17,537	8,861,781	8,879,318

# For more information:

mig@tmx.com

# **CHERYL MASCARENHAS**

Manager, Market Intelligence

**E** cheryl.mascarenhas@tmx.com

# **MARVIE QUINTANA**

Analyst, Market Intelligence

E marvie.quintana@tmx.com

LISTINGS STATISTICS

@tsx\_tsxv

tsx.com/mig

RECEIVE THE MONTHLY MIG REPORT IN YOUR INBOX

SUBSCRIBE

The document and the information contained therein are provided "as is" for information purposes only and are not intended to provide investment, financial or other advice, and should not be relied on for any trading, business, financial or other purposes. The information provided is not an invitation to purchase securities listed on Toronto Stock Exchange and/or TSX Venture Exchange. TMX Group Limited and its affiliated companies (collectively, "TMX") do not endorse or recommend any securities referenced in this document. Neither TMX Group Limited, nor any of its affiliated companies or entities, guarantees the completeness of the information contained in this document and we are not responsible for any errors or omissions in, or your use of, or reliance on, the information.

© 2024 TSX Inc. All rights reserved. Do not sell, reproduce or modify this document without TSX Inc.'s prior written consent. The Future is Yours to See., TMX, the TMX design, TMX Group, Toronto Stock Exchange, TSX, TSX Venture Exchange, TSXV and Voir le futur. Réaliser l'avenir. are trademarks of TSX Inc.

