Four Takeaways For Investors

The following are some key observations of the TSX and TSX Venture Exchange markets:

1. LARGE & MID CAP CONSUMER PRODUCTS OUTPERFORM

Consumer Products was the top sector in March with both Large Cap and Mid Cap segments (11% and 6%, respectively) but underperformed in the Small Cap and Micro Cap segments (-7% and -10%, respectively).

CLICK HERE FOR MORE INFORMATION

2. SMALL CAP OIL & GAS PERFORMED BEST

Of all the segmented sectors, the Small Cap Oil & Gas segment performed the best with a 16% return in March. Micro Cap Industrial Products & Services was the next best performing segmented sector at 13% return.

CLICK HERE FOR MORE INFORMATION

3. BITCOIN DOMINATES ETF PERFORMANCE

Each of the top 5 best performing ETFs in March were Bitcoin ETFs, with the top 4 at 25% performance growth and the fifth at 24%.

CLICK HERE FOR MORE INFORMATION

4. VENTURE REAL ESTATE INDEX PERFORMED BEST IN MARCH

Although nine of the top 10 indexes in March were TSX-based, the top performing index for March was the S&P/TSX Venture Real Estate Index (10%).

CLICK HERE FOR MORE INFORMATION

SUBSCRIBE TO OUR MARKET INTELLIGENCE REPORTS

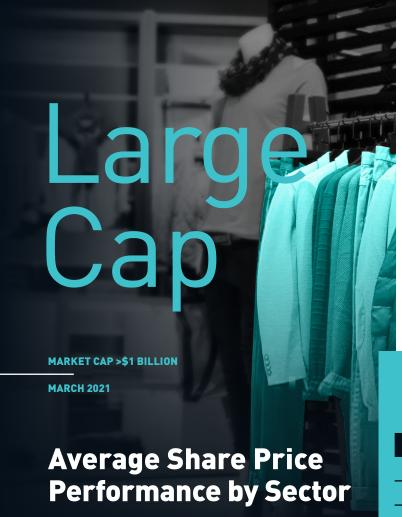
M A R C H 2021

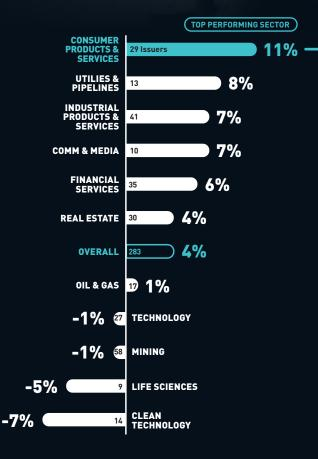
Investor Insights

Brought to you by **Toronto Stock Exchange** and **TSX Venture Exchange**.



THE FUTURE IS YOURS TO SEE.®





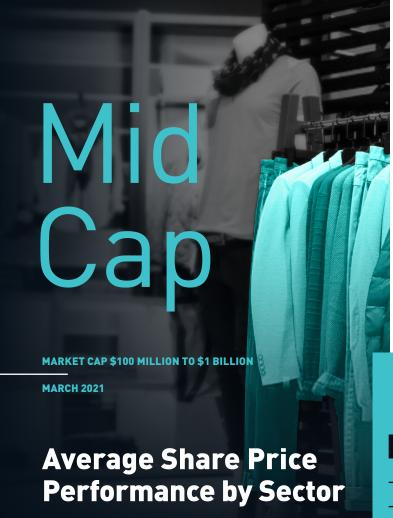
March 2021 Share Price Performance

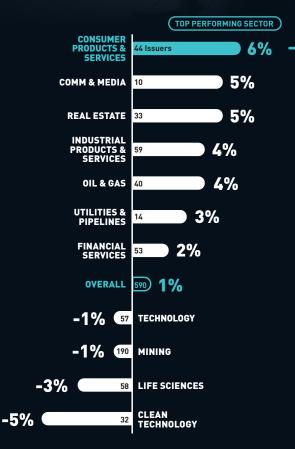
	TICKER	SHARE PRICE PERFORMANCE	SHARE PRICE 31/03/2021 (CAD)
AirBoss of America Corp.	TSX:B0S	118%	\$40.25
Bombardier Inc.	TSX:BBD.B	73%	\$0.97
Galaxy Digital Holdings Ltd.	TSX:GLXY	54%	\$25.57
Shaw Communications Inc.	TSX:SJR.B	48%	\$32.68
Enthusiast Gaming Holdings Inc.	TSX:EGLX	28%	\$9.34
Topicus.com Inc.	TSXV:T0I	25%	\$82.54
Spin Master Corp.	TSX:TOY	24%	\$35.09
Mullen Group Ltd.	TSX:MTL	22%	\$12.18
Invesque Inc.	TSX:IVQ	20%	\$3.60
George Weston Limited	TSX:WN	19%	\$111.28

Consumer Products & Services Sector

TOP COMPANIES	TICKER	SHARE PRICE PERFORMANCE	SHARE PRICE 31/03/2021 [CAD]	
AirBoss of America Corp.	TSX:B0S	118%	\$40.25	
Spin Master Corp.	TSX:TOY	24%	\$35.09	
George Weston Limited	TSX:WN	19%	\$111.28	
BRP Inc.	TSX:D00	19%	\$108.97	
Sleep Country Canada Holdings Inc.	TSX:ZZZ	18%	\$31.76	
North West Company Inc.	TSX:NWC	17%	\$36.51	
Premium Brands Holdings Corporation	TSX:PBH	16%	\$119.74	
Dollarama Inc.	TSX:DOL	15%	\$55.52	
Loblaw Companies Limited	TSX:L	15%	\$70.20	
MTY Food Group Inc.	TSX:MTY	14%	\$57.65	

	TICKER	VOLUME TRADED (millions of shares)
Suncor Energy Inc.	TSX:SU	313.4
Canadian Natural Resources Limited	TSX:CNQ	258.8
Bombardier Inc.	TSX:BBD.B	247.6
Manulife Financial Corporation	TSX:MFC	180.9
TC Energy Corporation	TSX:TRP	169.8
Cenovus Energy Inc.	TSX:CVE	164.0
Toronto-Dominion Bank (The)	TSX:TD	157.7
Enbridge Inc.	TSX:ENB	154.4
BCE Inc.	TSX:BCE	151.1
Crescent Point Energy Corp.	TSX:CPG	125.5





March 2021 Share Price Performance

	TICKER	SHARE PRICE PERFORMANCE	SHARE PRICE 31/03/2021 (CAD)
CurrencyWorks Inc.	TSXV:CWRK	120%	\$3.38
Banxa Holdings Inc.	TSXV:BNXA	117%	\$5.53
Telson Mining Corporation	TSXV:TSN	88%	\$0.60
Cardinal Energy Ltd.	TSX:CJ	72%	\$2.62
Forsys Metals Corp.	TSX:FSY	71%	\$0.87
Desert Mountain Energy Corp.	TSXV:DME	70%	\$2.71
Battle North Gold Corporation	TSX:BNAU	59%	\$2.60
The Valens Company Inc.	TSX:VLNS	57%	\$2.72
Gratomic Inc.	TSXV:GRAT	50%	\$1.76
Aptose Biosciences Inc.	TSX:APS	49%	\$7.53

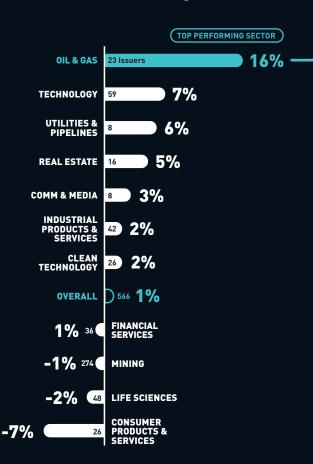
Consumer Products & Services Sector

TOP COMPANIES	TICKER	SHARE PRICE PERFORMANCE	SHARE PRICE 31/03/2021 (CAD)	
New Look Vision Group Inc.	TSX:BCI	40%	\$49.58	
Green Rise Foods Inc.	TSXV:GRF	36%	\$2.65	
CPI Card Group Inc.	TSX:PMTS	31%	\$17.63	
TWC Enterprises Limited	TSX:TWC	25%	\$21.27	
Aimia Inc.	TSX:AIM	21%	\$5.17	
Recipe Unlimited Corporation	TSX:RECP	20%	\$20.33	
Waterloo Brewing Ltd.	TSX:WBR	18%	\$6.17	
Colabor Group Inc.	TSX:GCL	15%	\$1.10	
High Tide Inc.	TSXV:HITI	14%	\$0.88	
Roots Corporation	TSX:ROOT	14%	\$3.11	

	TICKER	VOLUME TRADED (millions of shares)
The Supreme Cannabis Company, Inc.	TSX:FIRE	134.0
Baytex Energy Corp.	TSX:BTE	113.1
Athabasca Oil Corporation	TSX:ATH	102.4
Tamarack Valley Energy Ltd.	TSX:TVE	86.0
High Tide Inc.	TSXV:HITI	84.3
Zenabis Global Inc.	TSX:ZENA	74.1
DMG Blockchain Solutions Inc.	TSXV:DMGI	73.5
i3 Energy plc	TSX:ITE	73.2
MediPharm Labs Corp.	TSX:LABS	68.7
Xebec Adsorption Inc.	TSX:XBC	62.3



Average Share Price Performance by Sector




March 2021 Share Price Performance

	TICKER	SHARE PRICE PERFORMANCE	SHARE PRICE 31/03/2021 (CAD)
Westaim Corporation (The)	TSXV:WED.PR.A	400%	\$10.00
St. James Gold Corp.	TSXV:LORD	236%	\$6.18
Neptune Digital Assets Corp.	TSXV:NDA	174%	\$0.85
Edgewater Wireless Systems Inc.	TSXV:YFI	157%	\$0.18
iMining Blockchain and Cryptocurrency Inc.	TSXV:IMIN	142%	\$0.40
Journey Energy Inc.	TSX:J0Y	120%	\$0.77
Avanti Energy Inc.	TSXV:AVN	118%	\$2.53
Search Minerals Inc.	TSXV:SMY	95%	\$0.21
Sintana Energy Inc.	TSXV:SEI	91%	\$0.20
RESAAS Services Inc.	TSXV:RSS	89%	\$1.40

Oil & Gas Sector

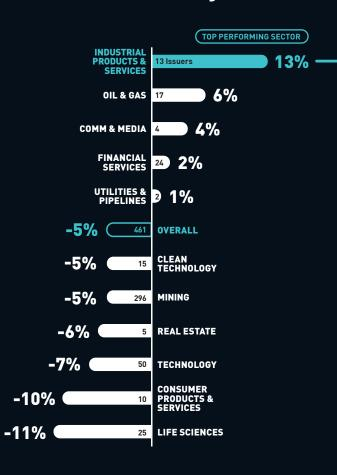
TOP COMPANIES	TICKER	SHARE PRICE PERFORMANCE	SHARE PRICE 31/03/2021 (CAD)	
Journey Energy Inc.	TSX:J0Y	120%	\$0.77	
Avanti Energy Inc.	TSXV:AVN	118%	\$2.53	
Sintana Energy Inc.	TSXV:SEI	91%	\$0.20	
Orca Energy Group Inc.	TSXV:ORC.A	83%	\$54.82	
Highwood Oil Company Ltd.	TSXV:HOCL	41%	\$8.95	
Royal Helium Ltd.	TSXV:RHC	38%	\$0.83	
InPlay Oil Corp.	TSX:IP0	24%	\$0.51	
Alvopetro Energy Ltd.	TSXV:ALV	15%	\$0.94	
Bengal Energy Ltd.	TSX:BNG	14%	\$0.08	
Surge Energy Inc.	TSX:SGY.DB.	A 13%	\$85.04	

	TICKER	VOLUME TRADED (millions of shares)
Cryptostar Corp.	TSXV:CSTR	365.8
Edgewater Wireless Systems Inc.	TSXV:YFI	90.3
Sugarbud Craft Growers Corp.	TSXV:SUGR	78.2
Tetra Bio-Pharma Inc.	TSX:TBP	72.3
Datametrex AI Limited	TSXV:DM	71.2
Sparta Capital Ltd.	TSXV:SAY	59.8
Braille Energy Systems Inc.	TSXV:BES	57.8
Neptune Digital Assets Corp.	TSXV:NDA	54.0
QYOU Media Inc.	TSXV:QYOU	52.5
VentriPoint Diagnostics Ltd.	TSXV:VPT	46.2



MARCH 2021

Average Share Price Performance by Sector



March 2021 Share Price Performance

	TICKER	SHARE PRICE PERFORMANCE	SHARE PRICE 31/03/2021 (CAD)
Amarc Resources Ltd.	TSXV:AHR	108%	\$0.13
Minaean SP Construction Corp.	TSXV:MSP	106%	\$0.18
Vatic Ventures Corp.	TSXV:VCV	100%	\$0.10
lvrnet Inc.	TSXV:IVI	100%	\$0.08
CopAur Minerals Inc.	TSXV:CPAU	96%	\$0.48
Trench Metals Corp.	TSXV:TMC	96%	\$0.23
Phoenix Gold Resources Corp.	TSXV:PXA	89%	\$0.51
Cymat Technologies Ltd.	TSXV:CYM	81%	\$0.44
Trackx Holdings Inc.	TSXV:TKX	75%	\$0.11
Stamper Oil & Gas Company	TSXV:STMP	71%	\$0.06

Industrial Products & Services Sector

TOP COMPANIES	TICKER	SHARE PRICE PERFORMANCE	SHARE PRICE 31/03/2021 (CAD)	
Minaean SP Construction Corp.	TSXV:MSP	106%	\$0.18	
Cymat Technologies Ltd.	TSXV:CYM	81%	\$0.44	
ClearStream Energy Services Inc.	TSX:CSM	29%	\$0.09	
Western Investment Company of Canada Limited, The	TSXV:WI	8%	\$0.28	
IBC Advanced Alloys Corp.	TSXV:IB	5%	\$0.22	
Akita Drilling Ltd.	TSX:AKT.B	0%	\$1.60	
AltaGas Ltd.	TSX:ALA.PR.B	0%	\$16.66	
McCoy Global Inc.	TSX:MCB	-2%	\$0.60	
Omni-Lite Industries Canada Inc.	TSXV:0ML	-2%	\$0.84	
Titan Logix Corp.	TSXV:TLA	-3%	\$0.44	

	TICKER	VOLUME TRADED (millions of shares)
Roadman Investments Corp.	TSXV:LITT	190.7
Kalytera Therapeutics Inc.	TSXV:KLY	183.2
Sparton Resources Inc.	TSXV:SRI	93.7
Current Water Technologies Inc.	TSXV:WATR	93.7
ClearStream Energy Services Inc.	TSX:CSM	84.3
lvrnet Inc.	TSXV:IVI	76.3
Datable Technology Corporation	TSXV:DAC	62.3
Stamper Oil & Gas Corp.	TSXV:STMP	58.2
iCo Therapeutics Inc.	TSXV:ICO	55.0
Discovery Harbour Resources Corp.	TSXV:DHR	47.4

Top TSX and TSXV Indices in March 2021				Performance
S&P/TSX Venture Real Estate Index				10%
S&P/TSX Consumer Staples Index				10%
S&P/TSX Communication Services Index				9%
S&P/TSX Financials Index				6%
S&P/TSX Consumer Discretionary Index				6%
S&P/TSX Utilities Index				6%
S&P/TSX Energy Index				6%
S&P/TSX Industrials Index				4%
S&P/TSX 60 Index				4%
S&P/TSX Composite Index				4%
Top ETFs in March 2021	Ticker	Share Price Performance	Share Price 31-MAR-2021	Fund Family
Purpose Bitcoin ETF	TSX:BTCC.U	25%	\$11.16	Purpose Investments
Bitcoin ETF	TSX:EBIT.U	25%	\$22.52	Evolve ETFs
Bitcoin ETF	TSX:EBIT	25%	\$28.35	Evolve ETFs
Purpose Bitcoin ETF	TSX:BTCC	25%	\$12.22	Purpose Investments
Purpose Bitcoin ETF	TSX:BTCC.B	24%	\$11.03	Purpose Investments
BetaPro Silver -2x Daily Bear ETF	TSX:HZD	16%	\$5.43	Horizons ETF
CI First Asset Morningstar US Value Index ETF	TSX:XXM	13%	\$11.59	First Asset
BetaPro S&P/TSX Capped Financials 2x Daily Bull ETF	TSX:HFU	13%	\$48.22	Horizons ETF
BetaPro Natural Gas Inverse Leveraged Daily Bear ETF	TSX:HND	13%	\$9.90	Horizons ETF

For more information contact:

RICHARD GOODMAN

BetaPro S&P/TSX Capped Energy 2x Daily Bull ETF

Head of Capital Development

T 1 416 947-6644

E richard.goodman@tmx.com

tsx.com/mig

Horizons ETF

As at March 28, 2021, unless otherwise noted. Companies were subject to a minimum trading value to qualify for analysis. ©2021 TSX Inc. All rights reserved. The information in this document is provided for informational purposes only. This document, and certain of the information contained in this document, is TSX Inc.'s proprietary information. Do not disclose, copy, distribute, sell or modify this document or any of its contents without TSX Inc.'s prior written consent. Neither TMX Group Limited nor any of its affiliates represents, warrants or guarantees the completeness or accuracy of the information contained in this document is provided with the express condition, to which by making use thereof you expressly consent, that no liability shall be incurred by TMX Group Limited and/or any of its affiliates as a result of any errors or omissions herein or any use or reliance upon the information. TMX Group Limited and its affiliates as an explication of the provided with the express condition, to which by making use thereof you expressly consent, that no liability shall be incurred by TMX Group Limited and/or any of its affiliates as a result of any errors or omissions in, or your use of, information accessed through links to any third party sites, and the views, comments, opinions and advice of any third party, in this document or on any third party sites, and the views, comments, opinions and advice of any third party, in this document or on any third party site, reflect those of the individual authors only and are not necessarily endorsed by TMX Group Limited and its affiliates. TMX Group Limited and its affiliates have not prepared, reviewed or updated the content of any third party sites, and assume no responsibility for such information. The information provided is not an invitation to purchase securities or issuers, and this document does not, nor should it be construed as a failuate shall be a contracted. The foreity of the fact that the fact that

TSX:HEU

12%

\$39.55