



Toronto Stock Exchange ETF Report

The first three quarters of the year have been very active in the ETF space. Toronto Stock Exchange welcomed seven new providers to the market and 74 new ETFs. The following report provides details on the new products being offered, information about new providers who launched in Q3, and information on upcoming ETF events being hosted by Toronto Stock Exchange.

New Providers



Evolve ETFs

Evolve ETFs entered the Canadian market in September by launching three first-of-their-kind ETFs that provide exposure to new and emerging areas of investment.

Canada's first Gender Diversity ETF: HERS and HERS.B invests in North American large cap companies that have demonstrated a quantifiable commitment to gender diversity. The gender ranking methodology is provided by Equileap, a not-for-profit organization based in Europe.

Canada's first Cyber Security ETF: CYBR and CYBR.B invests in global companies that are at the forefront of cyber security.

Canada's first Automobile Innovation ETF: CARS and CARS.B invests in global incumbent or supply chain companies involved in the future development of the automobile.

Actively Managed Preferred Shares ETF: DIVS invests primarily in preferred shares of Canadian issuers. The portfolio is actively managed by Foyston, Gordon & Payne Inc.

Evolve ETFs provides Canadian investors with innovative investment solutions and access to some of the world's largest investment managers. Established by a team of industry veterans, they create investment products that make a difference.



U.S. Global Investors

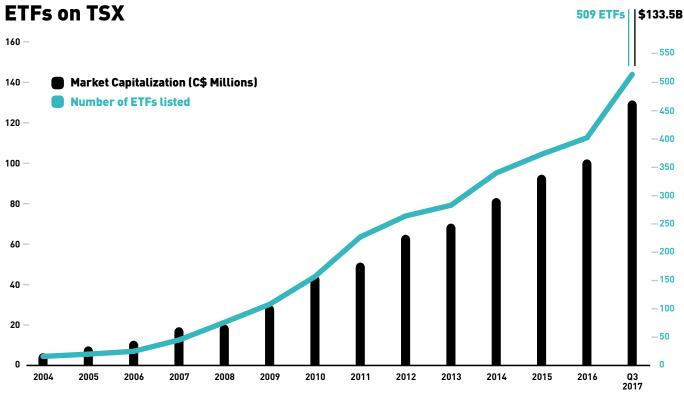
U.S. Global Investors, a San Antonio, Texas-based investment adviser with a longstanding history in gold asset management, and Galileo Global Equity Advisors Inc., a Toronto, Ontario-based investment adviser, launched the U.S. Global GO GOLD and Precious Metal Miners ETF CAD (TSX: GOGO).

GOGO is a smart factor, passively managed fund that is designed to track the U.S. Global GO GOLD and Precious Metal Miners Index (GOAUX). GOAUX is designed to capture the performance of companies engaged in the production of precious metals either through active or passive means. GOAUX uses a quantamental approach to identify companies with strong balance sheets and attractive portfolios of active mines, among other factors.

GOGO differentiates itself from its gold ETF competition by placing special emphasis on firms showing the highest revenue per employee. This factor yields royalty and streaming companies, which U.S. Global Investors considers to be the "smart money" of the metals and mining space.

U.S. Global Investors is the portfolio advisor and manager of the U.S. Global Canadian ETFs and Galileo is the Manager and Trustee of the Canadian ETFs. U.S. Global owns a 65% interest in Galileo.

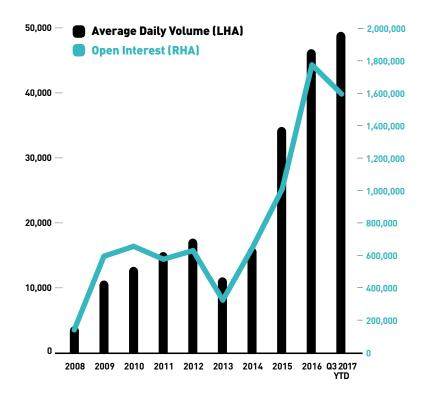
TSX ETF Sector Overview

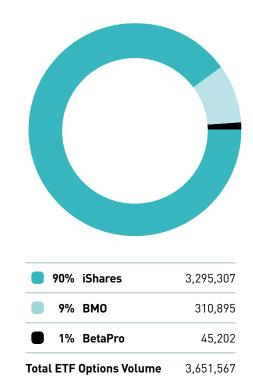


Source: TSX Market Intelligence Group

ETF Options Average Daily Volume and Open Interest







TOP 10 Most Traded ETF Options (Volume)

	Symbol	Jun	Jul	Aug	Sep	YTD
iShares S&P/TSX* 60 Index ETF	XIU	494,182	825,801	727,022	1,474,255	7,074,581
iShares S&P/TSX* Capped Energy Index ETF	XEG	153,335	14,091	7,089	78,354	632,641
iShares S&P/TSX* Global Gold Index ETF	XGD	61,618	11,417	86,042	37,682	422,363
BM0 S&P/TSX* Equal Weight Banks Index ETF	ZEB	53,729	20,222	40,209	64,320	383,946
BM0 S&P 500 Index ETF	ZSP	40	24	40,240	20,046	225,766
BM0 S&P/TSX [*] Capped Composite Index ETF	ZCN	20	55	42,095	34,045	181,140
BM0 MSCI EAFE Hedged To CAD Index ETF	ZDM	10,010	20,000	_	20,000	88,065
BMO Equal Weight Utilities Index ETF	ZUT	2,330	3,120	3,010	-	37,365
iShares S&P 500 Index ETF (CAD-Hedged)	XSP	7,994	417	702	11,412	37,313
BetaPro NYMEX Crude Oil Bull + ETF	HOU	5,583	4,465	5,367	4,241	37,274

Source: Montreal Exchange

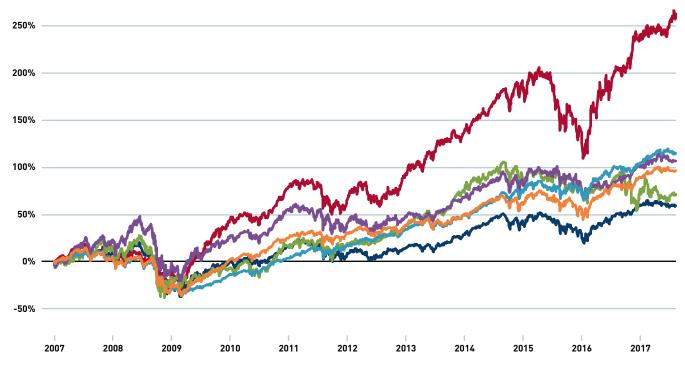
New ETF Listings - Q3 2017

NAME	Fund Family	Listing Date	Symbol		
Dynamic iShares Active Tactical Bond ETF	BlackRock/iShares September 27, 2017		DXB		
Dynamic iShares Active Global Financial Services ETF	BlackRock/iShares	September 27, 2017	DXF DXZ		
Dynamic iShares Active U.S. Mid-Cap ETF	BlackRock/iShares	September 27, 2017			
Evolve Cyber Security Index ETF	Evolve Funds	September 20, 2017	CYBR	CYBR.B	
Evolve North American Gender Diversity Index ETF	Evolve Funds	September 20, 2017	HERS	HERS.B	
Evolve Automobile Innovation Index ETF	Evolve Funds	September 29, 2017	CARS	CARS.B	
Evolve Active Canadian Preferred Share ETF	Evolve Funds	September 29, 2017	D	DIVS	
First Asset U.S. TrendLeaders Index ETF	First Asset	July 5, 2017	SID		
First Asset MSCI International Low Risk Weighted ETF	First Asset	August 25, 2017	RWX	RWX.B	
First Asset Enhanced Short Duration Bond ETF	First Asset	September 12, 2017 FSB		SB	
First Asset Cambridge Global Dividend ETF	First Asset	September 19, 2017	FCW	FCW.B	
U.S. Global GO GOLD and Precious Metal Miners ETF	Galileo	September 29, 2017	GOGO		
Hamilton Capital U.S. Mid-Cap Financials ETF (USD)	Hamilton Capital	September 5, 2017	HFMU.U		
Horizons Intl Developed Markets Equity Index ETF	Horizons ETF	September 27, 2017	HXDM	HXDM.U	
PowerShares S&P/TSX REIT Income Index ETF	PowerShares	September 12, 2017	REIT		
WisdomTree Canada Quality Dividend Growth Index ETF	WisdomTree	September 21, 2017	DGRC		
WisdomTree Emerging Markets Dividend Index ETF	WisdomTree	September 21, 2017	EMV.B		
WisdomTree U.S. MidCap Dividend Index ETF	WisdomTree	September 21, 2017	UMI	UMI.B	

* The indices noted above are the products of S&P Dow Jones Indices LLC ("SPDJI") and TSX Inc. ("TSX"). Standard & Poor's® and S&P® are registered trademarks of Standard & Poor's Financial Services LLC ("S&P"); Dow Jones® is a registered trademark of Dow Jones Trademark Holdings LLC ("Dow Jones"); and TSX® is a registered trademark of TSX. SPDJI, Dow Jones, S&P and TSX do not sponsor, endorse, sell or promote any products based on the above-noted indices and none of such parties make any representation regarding the advisability of investing in such product(s) nor do they have any liability for any errors, omissions or interruptions of the indices listed above or any data related thereto.

Factor-based Investing: A Current Trend In The Canadian ETF Space

Factors accessing returns from exposure to non-market risk factors, as opposed to returns stemming from broad market risk are at the core of "strategic beta" strategies. To provide additional transparent, reliable measures and enrich the S&P/TSX* equity benchmark ecosystem, we launched new Canadian single-factor value, quality, momentum, low volatility indices to complement our size, yield and buyback indices. These factor indices (displayed below) are based on the S&P/TSX Composite, the Canadian market's most widely used broad market benchmark. Our newly launched S&P/TSX Composite Low Volatility High Dividend Index is an example of how factors can be combined to create multi-factor indices.



S&P/TSX Composite Factor Indices - 10 Year CAD Total Return Perfomance

- S&P/TSX Composite Index TR
- S&P/TSX Composite Enhanced Value Index TR
- S&P/TSX Composite Momentum Index TR
- S&P/TSX Composite Quality Index TR
- S&P/TSX Composite Low Volatility Index TR
- S&P/TSX Composite Low Volatility High Dividend Index TR

For more information on the S&P/TSX Composite Factor index data sets, please contact datasales@tmx.com.

*All Values in CAD. S&P/TSX Equity Indices are products of S&P Dow Jones Indices LLC, a division of S&P Global, or its affiliates ("SPDJI") and TSX Inc., and has been licensed for use by TSX Inc. Standard & Poor's Financial Services LLC, a division of S&P Global ("S&P"); Dow Jones® is a registered trademark of Dow Jones Trademark Holdings LLC ("Dow Jones"); TSX is a trademark of TSX Inc. and these trademarks have been licensed for use by SPDJI and sublicensed for certain purposes by TSX Inc.. S&P/TSX Equity Index Products are not sponsored, endorsed, sold or promoted by SPDJI. Dow Jones, S&P, their respective affiliates, or TSX Inc. and none of such parties make any representation regarding the advisability of investing in such product[s] nor do they have any liability for any errors, omissions, or interruptions of S&P/TSX Equity Indices.

ETF Exchange

Join us for a local installment of the ETF Exchange, the Lunch and Learn series for Investment Advisors and Portfolio Managers, where you will hear from industry experts who will share their insights on the ETF sector.



Tuesday, November 14, 2017 Ottawa, ON REGISTER



Thursday, November 16, 2017 Montréal, QC



Wednesday, November 22, 2017 Hamilton, ON

CE Credit: All dates listed are to be confirmed pending approval from IIROC.

National Sponsors





S&P DOW JONES INDICES



For more information:

Dani Lipkin

Head, Business Development, ETFs, CEFs, and Structured Notes, Toronto Stock Exchange

T: 1 416 814-8874

- E: dani.lipkin@tmx.com
- 🕑 @tsx_tsxv

tmx.com/etf

© 2017 TSX Inc. All rights reserved. Do not sell, reproduce or modify this document without TSX Inc.'s prior written consent. All Information as at September 30, 2017. All dollar figures are in CDN funds. This newsletter is provided for informational purposes only and is not, and should not be construed as, an invitation to purchase or sell any of the securities or ETFs referred to herein. TMX Group and its affiliates do not endorse or recommend any of the referenced ETFs nor should any statement in this newsletter be construed as invitation to purchase or other advice and should not be relied upon for such advice. Listing on TSX does not guarantee the future performance of an ETF. Please seek professional advice to evaluate specific securities or other contents in this newsletter. The views, opinions and advice provided in this newsletter reflect those of the individual authors/presenters. The presentations/materials are not reviewed or endorsed by TMX Group or its affiliated companies. TMX, the TMX design, TMX Group, Toronto Stock Exchange, and TSX are the trademarks of TSX Inc. All other trademarks used herein are the property of their respective owners.